





Materials Needed:


Clear Cup or Mason Jar Water Shaving Cream Blue Food Coloring Dropper

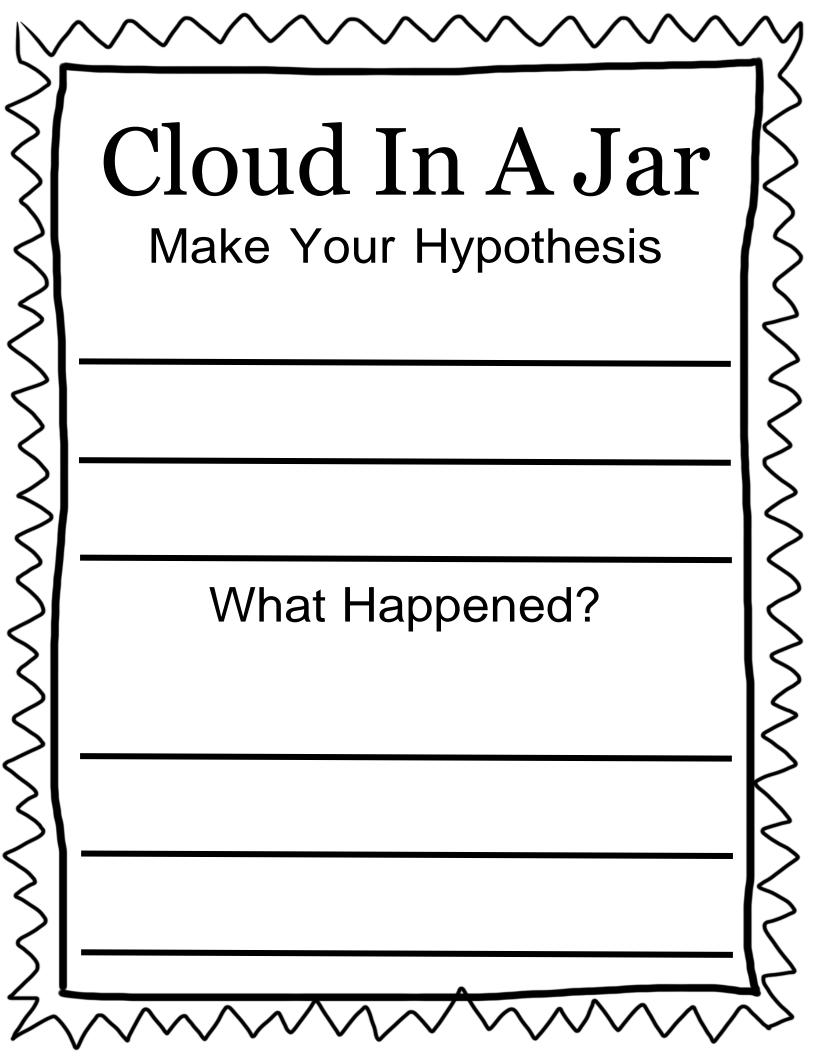
Beginning Instruction:


- 1. With help from an adult, add shaving cream to cover the whole top opening of your jar or cup
- 2. Add enough blue food coloring to water to make it dark blue, this is your rain.

















This opportunity was made possible by NASA Grant #	# 80NSSC20M0055 of E	5 and prepared by I Biology	Mrs. Amanda Francis,	West Liberty Universit	y, Instructor